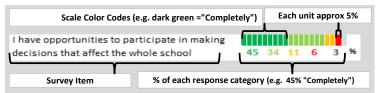
## MY VOICE, MY SCHOOL Parent/Guardian Survey 2015 Report

### **HOW TO READ THIS REPORT**



#### **MEASURE SCORES**

### Scores are calculated by aggregating the response items in that measure, giving more weight to those reponse items that are harder to agree with.

· Because schools are compared to other schools in the district, performance may be labeled "weak" despite having a majority of positive responses to individual items.



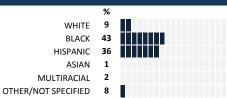
0-19 VERY WEAK

### **RESPONSE RATE**

### 55% My School's Response Rate

- Results not reported for schools with a response rate less than 30%.
- · Response rate estimated by dividing the school's April 2015 enrollment by total number of children parents report having at the school.

## **SURVEYED PARENT RACE**



# SCHOOL RECOMMENDATION

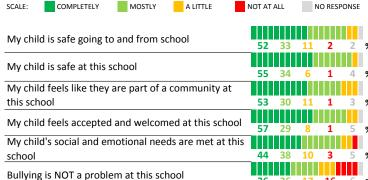
How likely are parents to recommend this school, on a scale of 1 to 10?

My School's Average Score

8.3

### **SCHOOL SAFETY**

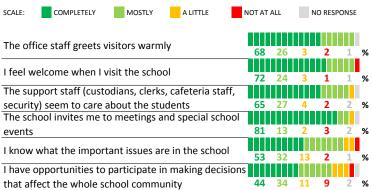
How much do you agree with the following statements about your child's school?



## SCHOOL COMMUNITY

My School's Score	73	STRONG
-------------------	----	--------

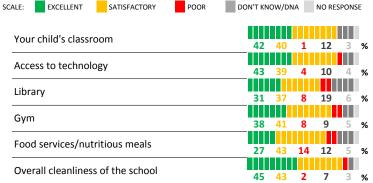
How much do you agree with the following statements about your child's school?



## **QUALITY OF FACILITIES**

My School's Score	45	NEUTRAL
-------------------	----	---------

How would you rate the quality of the following facilities at your school?



### **PARENT-TEACHER PARTNERSHIP**

My School's Score	4 NEUTRAL
-------------------	-----------

My School's Score	44	NEUTRAL			
How much do you agree with the following statements about your child's					
teacher ?	_				
SCALE: COMPLETELY MOSTLY A LITTLE NOT AT ALL				E	
The teacher(s) respects me	74	21		01	
The teacher(s) does his or her best to help my cl	hild	21 5		%	
learn	64	29 4	1 2	%	
The teacher(s) always has my child's best interes	st in	TITUT	mini	/0	
mind	61	30 5	<b>2</b> 2	%	
I am comfortable sharing my concerns with this				Î	
teacher(s)	64	26 <b>7</b>	<b>2</b> 2	%	
My child can learn a lot from this teacher(s)				· '	
		34 6	<b>1</b> 2	%	
My child will be more successful as an adult bec	ause				
of this teacher(s)	51	36 <b>9</b>	<b>2</b> 2	%	
The teacher(s) let me know what they are worki	ng				
on in class	40	26 <b>21</b>	9 3	%	
The teacher(s) contacts me personally to discuss	s my				
child (strengths, weaknesses)	37	21 16	24 2	%	
The teacher(s) provides suggestions for how to					

## **ADDITIONAL ITEMS**

610513

How much do you agree with the following statements?

SCALE:	COMPLETELY	MOSTLY	A LITTLE	NOT AT	ALL	NO RE	SPONS	E
I'm happy with my child's summer learning								
opportu	ınities.			43	33	14 6	5	%
I feel lik	e grading practi	ces in this so	hool are fair	51	<b>39</b>	5 <b>1</b>		
The chil	dren at this sch	ool respect t	he school staf	f 52	33	8 <b>3</b>	4	%

Service Leadership Academies

Network -

Office of Accountability

School ID -

29

November 2015



support my child in school